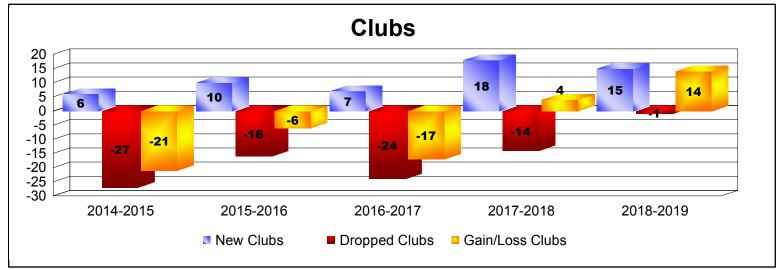
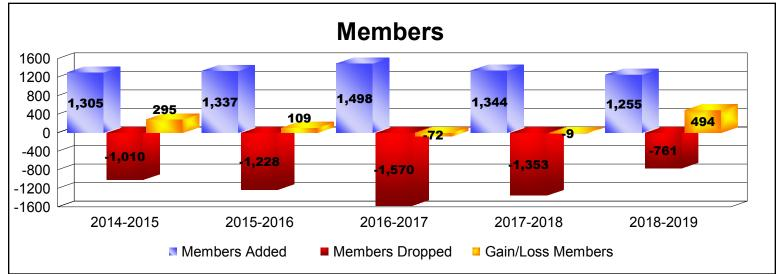
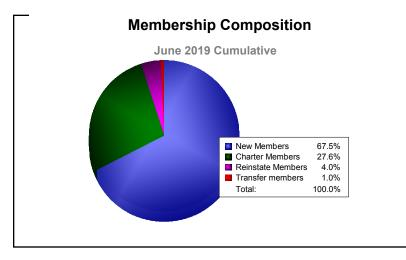
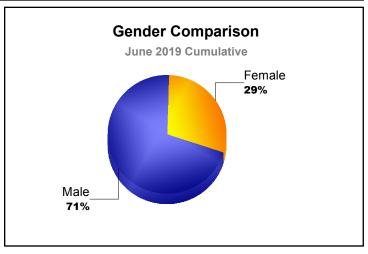
District 324A6 As of June 2019 Cumulative

Year	New Clubs	Dropped Clubs	Gain/ Loss Clubs	New Members	Charter Members	Reinstate Members	Transfer Members	Total Member Added	Total Members Dropped	Gain/ Loss Members
2014-2015	6	-27	-21	1041	169	70	25	1305	-1010	295
2015-2016	10	-16	-6	852	328	124	33	1337	-1228	109
2016-2017	7	-24	-17	1001	333	151	13	1498	-1570	-72
2017-2018	18	-14	4	822	421	49	52	1344	-1353	-9
2018-2019	15	-1	14	847	346	50	12	1255	-761	494
Average	11	-16	-5	913	319	89	27	1348	-1184	163









MBR0065 Page 1 of 1 10/3/2019 3:09:25PM